
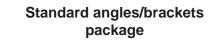
## Universal counterweight cover Construction according to EN81 and EN294



Due to the adjustable angles and brackets as well as the corresponding perforated sheets the counterweight cover virtually fits in every concrete lift shaft.

up to 450mm



up to 1600mm

The depth and the width of the fastening angles and brackets are universally adjustable.

The delivery is effected in manageable packages. The transport to the building site is possible with a regular estate car.



Quick mounting with galvanised perforated sheet panels 8x8. Panel dimensions: 2.2m x 0.31m 2.2m x 0.15m

According to EN81-1 5.6.1 the counterweight cover is 2.5m high. Between the ground and the cover there should be a distance of 0.3m.




Mounting advice: To mount this cover a water level, a drilling machine and a portable ladder are required. In some cases a cut-off grinder is needed additionally. (Portable ladder see page 148).



# Scope of delivery Standard package: Angles, brackets, screw and dowel set for: Width up to 1600mm Depth up to 450mm including:

4 panels of 2.2m x 0.31m

4 panels of 2.2m x 0.15m






A detailed mounting instruction is included in delivery.


Art.no.	Counterweight cover Standard package
78550	Counterweight cover-VK-SP

Accessories					
Art.no.	Single panel 2.2m x 0.31m				
78551	Single panel 310				
Art.no.	Single panel 2.2m x 0.15m				
78552	Single panel 150				
Art.no.	Single angle/bracket package				
78553	Counterweight-VK-WB-package				





# Shaft separation



# Wire netting, hot-dip galvanised

_	Art.no.	Description	
I	7600	Wire netting 40x40,	width 80cm PU25m
	7601	Wire netting 40x40,	width 100cm PU25m
	7602	Wire netting 40x40,	width 125cm PU25m
	7603	Wire netting 40x40,	width 150cm PU25m
	7604	Wire netting 40x40,	width 175cm PU25m
	7605	Wire netting 40x40,	width 200cm PU25m

Compact bolt cutter

## Compact bolt cutter

Art.no. 78880

Brand Knippex



Attention! Danger of crushing in shaft separation! Dimensions: 210 x 148mm Art.no.

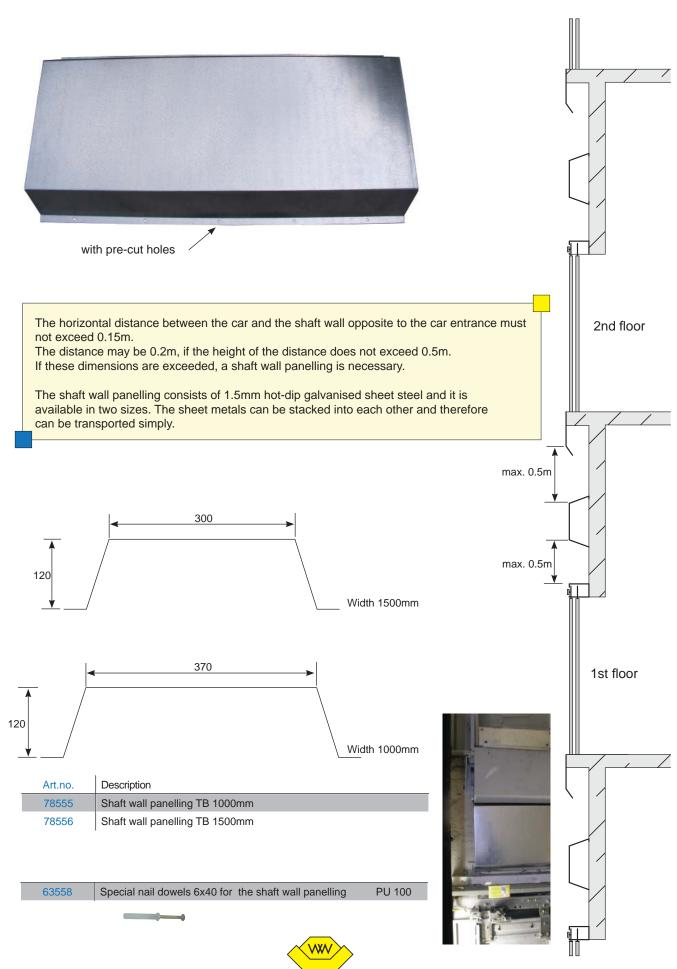
Description PU

	50271	Pictogram warning sign Danger of crushing in shaft separation	1
		ting e or C-profile steel beams by means of beam clamps for wire netting PU10	
Tension w Art.no. 7607	ire d= 3mm, l	ength= 110m e PU110m	

# Tightener for 3mm tension wire

Art.no.			
7606	Tightener	2	
Set of tenter including:	hooks 4 pcs. tenterhooks M10x80 4 pcs. brass dowels M10	-Variant	
Art.no.			4x
52000	Set of tenterhooks		
Ties, extra lo for fastening t	ng he wire netting at the intermediate beams in the lift shaft		
Art.no.			
51129	Ties 780x9.0mm PU100		100x





© 10/2009