

# Cabin lighting CabinLED3-for on-surface mounting

**Functional description and accessories** 

distributor is needed.

Cabin-

floor space

up to 1.0m<sup>2</sup>

up to 1.5m<sup>2</sup>

up to 2.0m<sup>2</sup>

square metre

up to 1.0m<sup>2</sup>

up to 1.5m<sup>2</sup>

up to 2.0m<sup>2</sup>

square metre

for every additional

for every additional

At most 6 lamps can be plugged into a sixfold distributor. The

dimmer is plugged into the T-piece or into a free output of the sixfold distributor. For more than 6 lamps, a second sixfold

Ceiling-

height

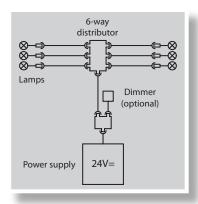
up to 2.2m

The preceding table data are based on measurements in

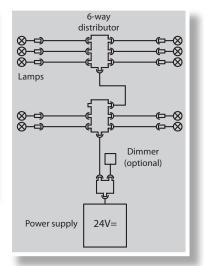
measurements. All indications are without engagement.

different stainless steel lift cabins. The prescription of 50lux

on the cabin floor made by EN81 was clearly exceeded in all



Wiring example CabinLED3 with max. 6 lamps and dimmer



Wiring example CabinLED3 with max. 10 lamps and dimmer

Light colour

white

white

white

white

natural-white

natural-white

natural-white

natural-white

Number

4

6

2

2

CabinLED3

## **Technical data**

## Switching power supply standard:

Input: 100-240V AC 50Hz/60Hz

2m supply line H05VV-F 2x0.75mm<sup>2</sup>

Output: 24VDC / 2.0A 50W

1.5m outgoing line with T-piece

3m connecting cable

LIYY 3x0.34mm<sup>2</sup> with 6-way distributor

max. 10 pcs. (power supply 50W)

Lamps per supply unit: Efficiency: > 88% Protection type power supply: IP20

#### Technical data switching power supply with emergency supply see page 90. Lamp Cabin-LED3-for on-surface mounting:

Operating current: 180mA 3x1W Power per lamp:

Luminous flux + brightness: 300lm for light colour white (w)

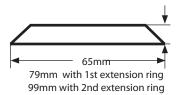
228lm for light colour natural-white (nw)

Protection type: IP20 Protection class: Ш

Housing: Aluminium nickel-plated

Mounting depth: 30mm

Cable on lamp: 17cm, pluggable



11mm

14mm with 1st extension ring 16mm with 1st and 2nd extension ring

#### Required ceiling cutout


CabinLED3-on-surface mounting:

with 1st extension ring: with 1st and 2nd extension ring: 12mm - 59mm up to 69.5mm up to 84mm

Mounting at ceiling cutouts with 1st extension ring

# **Mounting variant 1**

Mounting at ceiling cutouts of 12mm-30mm







Example: Mounting with drill holes of 6.2mm for threaded bush and 12mm-30mm for the cable lead-through


#### **Mounting variant 2**

Mounting at ceiling cutouts of 30mm-59mm





Distance plate small resp. big as a protection against lateral shifting and against theft















#### Basic package CabinLED3-AB-3pol

Art.no.	Description
20400	CabinLED3-AB-3pol-w
20401	CabinLED3-AB-3pol-nw

1x LED-lamp with 17cm connecting cable

1x connecting line 1m LIYY 3x0.34mm<sup>2</sup> to 6-way distributor

2x distance plates

2x clamps

1x speed nut for fixation in sheet metal ceilings

1x fitting for fixation in wood ceilings

### Switching power supply 24V

	Art.no.	Description
Ī	20441	CabinLED-PS-24V-50W-3pol-NF

1x power supply 230VAC/24VDC, 2A 50W

1x supply line with line filter 2m H05VV-F 2x0.75mm<sup>2</sup>

1x outgoing line 1.5m with T-piece

1x connecting line 1m LIYY 3x0.34mm<sup>2</sup> with 6-way distributor

# Switching power supply 24V IP20 with emergency supply

Art.no.	Description
20421	CabinLED-NSG-24V-60W-3pol

1x emergency power supply IP20 equipped and pre-wired with:

- power supply 230VAC/24VDC with 2m supply line H05VV-F 2x0.75mm<sup>2</sup>
- emergency supply with capacity monitoring acc. EN81-28
- 2x battery 12V/1.2Ah
- 1x outgoing line 3m LIYY 3x0.34mm<sup>2</sup> with 6-way distributor
- 1x outgoing line 3m LIYY 3x0.34mm² with connector

# Accessories

#### Dimmer

Art.no.	Description
20416	CabinLED-Dimmer-3pol

1x Dimmer with 1m connecting line

### Connecting line

Art.no.	Description
20418	CabinLED-VL-3pol-3m

1x connecting cable 3m LIYY 3x0.34mm<sup>2</sup>
Connection between lamp and 6-way distributor is necessary with large lamp distances

## 6-way distributor

Α	rt.no.	Description
2	0419	CabinLED-6-way-distributor-3pol

1x 6-way distributor with 3m connecting line LIYY  $3x0.34 mm^2$ 

## **Extension rings CabinLED3**

Art.no.	Description
20004	CabinLED3-ring1 60-69.5mm
20005	CabinLED3-ring2 70-84mm

Ring 1 for ceiling cutouts of 60-69.5mm, for ceiling cutouts of 70-84mm ring 1 and ring 2 are necessary.